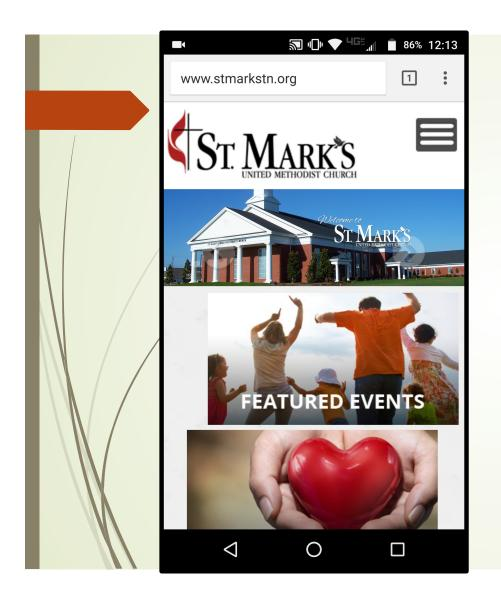






How to give online with St. Mark's



Giving online with St.

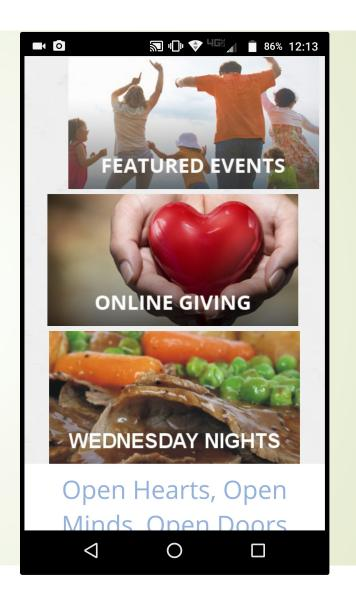
Mark's is a very easy process. Simply go to stmarkstn.org to get started.

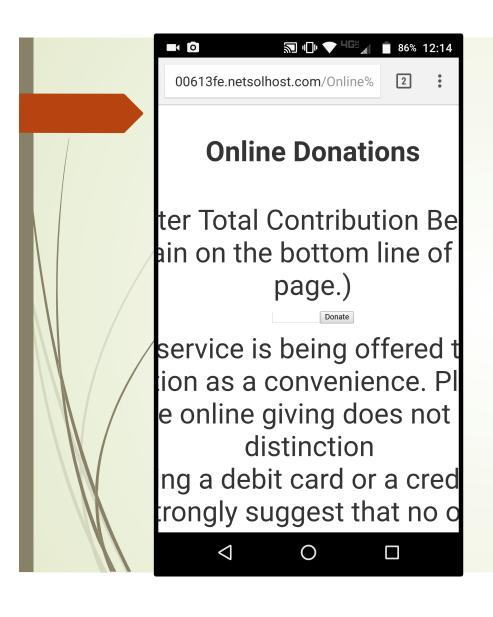
You can also find a bar code to scan in the back of your bulletin that will take you there as well.

From the home page simply scroll down to this image

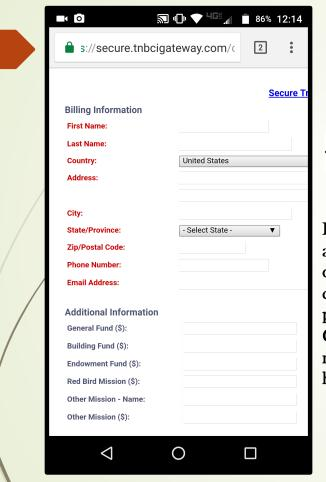


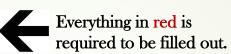
and select it.



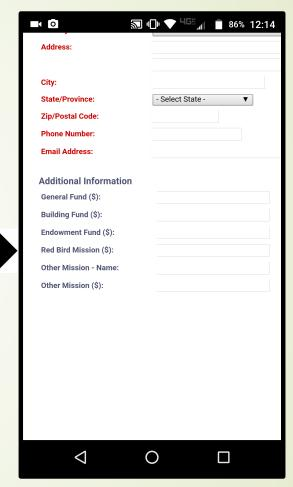


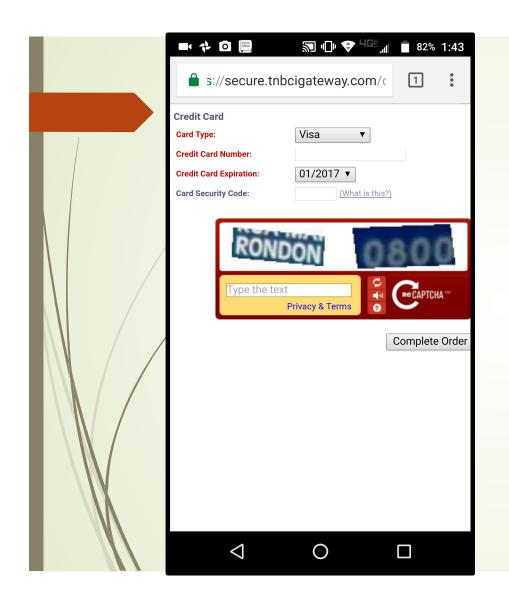
On the next screen in the middle of the page is where you will enter the amount you would like to donate.





In this section you can allocate your donation to different areas of the church. If you would prefer to just give to the General Fund there is no need to enter anything here.





On the last page you enter in your payment information.

Once you hit "complete order" you will receive an email with the payment confirmation.

At St. Mark's, we strive to have a congregation of caring servants touching lives and transforming the world, while we make disciples for Jesus Christ. Your donations go directly to this great cause.